





INTLINION 4
UCONNECT®5
RAM CONNECT ^{1*} 6
HEADS-UP DISPLAY (HUD)7
CAPABILITY
TOWING 9
A note about this catalogue: all disclaimers and disclosures can be found on the last p

					U
					9
					last nage

ENGINES13	3
DRIVER ASSIST TECHNOLOGY14	1
SAFETY/SECURITY AND STRENGTH 18	5
BED STORAGE SOLUTIONS	6
RAMBOX® CARGO MANAGEMENT SYSTEM 18	3
TRADESMAN® 19	9

BIG HORN®	. 21
SPORT	23
REBEL®	26
LARAMIE®	28
LIMITED LONGHORN™	30
LIMITED	32

ΙΛ	JJ
COLOURS/CONFIGURATIONS	37
SPECIFICATIONS	38
DISCLOSURES	39

AIR FILTRATION SYSTEM

Breathe cleaner and fresher air, thanks to the standard air filtration system. This system filters 95 percent of air particulates, such as dust, smoke, droplets and aerosols, for a cleaner cabin.

POWER STATION

Charge up to five phones in the available reconfigurable centre console. This storage space has enough room for a 15-inch laptop and a bin for hanging file folders, plus Type-C USB charging ports.

ALL-NEW 12-INCH DIGITAL INSTRUMENT CLUSTER

The new cluster provides enhanced standard gauges, available full-screen navigation² in the cluster and the ability to select illumination colour for a more custom feel.

CLASS-EXCLUSIVE IN-FLOOR STORAGE³

Available in-floor covered storage bins can accommodate a 4-inch drop hitch. They also feature a 15-inch moulded-in ruler, two rear-seat tie-downs and removable liners for easy cleaning.

INSPIRED BY AUTHENTIC MATERIALS FIRST LIMITED INTERIOR SHOWN IN INDIGO/SEA SALT PREMIUM LEATHER INCLUDED WITH ELITE PACKAGE

THE UCONNECT® 5 SYSTEM

OFFERS A HOST OF CONNECTED SERVICES AND FEATURES FOR EASE OF USE FOR BOTH NOVICE AND EXPERT USERS ALIKE.

UCONNECT 5 NAV⁸ RADIO is available to keep you informed and entertained. Its large, full-colour, 12-inch touchscreen integrates with your iPhone through Apple CarPlay⁴ and your smartphone with Android Auto.^{TM4} The available 4G LTE Wi-Fi Hotspot⁵ allows you to connect up to eight devices.

With Amazon Alexa Built-In⁶ for the Uconnect 5 radio in your vehicle, you can have the convenience of the Alexa features you enjoy at home, now on the go.

TOMTOM® NAVIGATION2 WITH TRAFFIC & TRAVEL CONNECTED

SERVICES. Thanks to the ability to predict traffic, formulate better routes and provide more accurate arrival times, TomTom provides the most up-to-date traffic and travel information. TomTom's connected services—including Traffic, Parking, Fuel and Weather—provide drivers with reliable, timely information to get them where they are going.

(((SiriusXM))) 360L SIRIUSXM WITH 360L7 makes it easier than ever to find and enjoy listening to over 200 channels and 10,000 hours of on-demand content. A one-year trial is included with your Ram 1500.



APPLE CARPLAY⁴ makes wireless in-vehicle iPhone use easy and safe. Your call: use the touchscreen or Siri voice commands. Available.



ANDROID AUTO⁴ wirelessly connects your Android[™] phone to access your favourite maps, media, and messaging apps like Google Maps and YouTube Music on your car display. Available.

OFF-ROAD PAGES provides real-time vehicle information while operating on offroad positions. Information includes ride height, transfer case, pitch and roll, and more. Available.

NEW, AVAILABLE TRAILER-TOW PAGES. The enhancements to the camera system on Ram Heavy Duty allow access to multiple exterior vehicle view modes that include behind-the-trailer view and blind-spot view.









EYES ON THE ROAD

This is where safety and technology intersect. The fully customizable Heads-Up Display (HUD) projects important stats like km/h, incoming calls and turn-by-turn navigation² directly on the windshield. Available.

THE AUTHORITY ON WORK AND PLAY


AND THE MILES IN BETWEEN











ACTIVE-LEVEL™ FOUR-CORNER AIR SUSPENSION SYSTEM

When equipped with the Active-Level Four-Corner Air Suspension System, the Ram 1500 can automatically or manually adjust ride height to optimize performance—with a lower ride height at highway speeds to increase aerodynamics and a higher ride height to increase ground clearance on the trail.











unobstructed view and provides a wider field of view versus a traditional mirror.





3.6L PENTASTAR™ V6 ENGINE **WITH eTORQUE**

305 HP | 269 LB-FT

7,710-LB (3,497-KG) **MAX TOWING**



ROBUST POWER AND EXCEPTIONAL V6 FUEL ECONOMY

The facts: a high 10.2:1 compression ratio. High torque—including a supplemental 90 lb-ft of eTorque—and over a broad rpm range: nearly 90 percent of peak torque is available from 1,800 to 6,400 rpm. eTorque utilizes a belt-starter generator system, a 48-volt lithium-ion battery, regenerative braking and electronic power boost. Standard on Tradesman® and Big Horn.®

5.7L HEMI® V8 ENGINE

395 HP | 410 LB-FT

12,750-LB (5,783-KG) **MAX TOWING**



DESIGNED TO PERFORM

Few engines are as legendary as the HEMI V8. This iconic powerplant incorporates Variable Valve Timing (VVT) and a Multi-Displacement System (MDS)/FuelSaver Technology for max fuel efficiencies.

ADD THE AVAILABLE eTORQUE TECHNOLOGY WITH A SUPPLEMENTAL 130 LB-FT OF TOROUE

More than just torque, eTorque works with the standard MDS/FuelSaver Technology to deliver excellent V8 4x4 fuel economy and a V8 driving range of up to 848 km (527 mi). The eTorque electric motor creates a mild-hybrid system to help refine Stop/Start capability; it also creates a generator for the regenerative braking, converting kinetic energy to recharge the battery system.

6.2L SUPERCHARGED **HEMI V8 ENGINE**

702 HP | 650 LB-FT | 4.5 SEC

8,100-LB (3,674-KG) **MAX TOWING**



THE MOST POWERFUL FACTORY-INSTALLED ENGINE EVER IN A **HALF-TONNE TRUCK³**

Only available on the Ram 1500 TRX, the legendary 6.2L Supercharged HEMI V8 engine ensures this monster can charge from 0-60 mph in just 4.5 seconds. The supercharger provides near-instantaneous torque, has a maximum speed of 14,600 rpm and is engineered to withstand 1,595 psi—or the equivalent of nearly 9,072 kg (20,000 lb) of force.

LIKE A DOME OF PROTECTION

DRIVER-ASSISTED SAFETY FEATURES

TRAILER SWAY CONTROL (TSC)

Sensors in the vehicle recognize an excessively swaying trailer and will take the appropriate actions to attempt to stop the sway. The system will activate automatically once excessive trailer movement is recognized.

BLIND-SPOT MONITORING (BSM) WITH REAR CROSS-PATH AND TRAILER DETECTION¹⁸

This available system scans the blind-spot zones beside and behind the vehicle to help ensure trailer safety during manoeuvring while automatically sensing and accounting for the length of the trailer.



Properly secure all cargo. Always tow within the vehicle's capacity.

LANE DEPARTURE WARNING PLUS¹⁸

To prevent drifting, the available Lane Departure Warning Plus System¹⁸ keeps you in your lane by warning you visually and adjusting your steering when the system detects lane drift.

SELEC-SPEED® CONTROL

Standard with the 8-speed automatic transmission, the system manages vehicle speed in 4-LO while traversing off-road terrain without requiring throttle or brake input, allowing the driver to focus on steering. A button on the dash can be adjusted from 0.6-5 mph by using the AutoStick shift control or steering wheel-mounted paddle shifters.

ADAPTIVE CRUISE CONTROL WITH STOP (ACC STOP)18

Maintains a driver-selected set distance from vehicles in the lane ahead. When slower traffic is detected, Ram 1500 automatically adjusts its speed all the way down to 0 km/h, even with a trailer attached. Available.

FORWARD COLLISION WARNING WITH ACTIVE BRAKING¹⁸

Notifies the driver when the vehicle gets too close to a preceding vehicle. If the driver isn't braking enough, Pedestrian Automatic Emergency Braking¹⁹ automatically takes over, dramatically increasing braking when over 50 km/h (31 mph) and even helping to come to a full stop under 50 km/h (31 mph). The system also works with attached trailers and will engage the trailer brakes. Available.

PEDESTRIAN AUTOMATIC **EMERGENCY BRAKING (PAEB)**19

This smart system uses information from forward sensors to detect a pedestrian in the vehicle's path. If a collision with a pedestrian appears imminent, PAEB¹⁹ will help provide automatic braking if the driver has not acted to avoid a crash.

GUIDED PARKING

Parallel and Perpendicular Park Assist¹⁸ provides active guidance when parking. The guidance system directs you to engage the gear position, brake and accelerator while it automatically controls steering. Available.

Learn more at RAMTRUCK.CA

AIR BAG²⁰ TECHNOLOGY

Occupants are protected with advanced multistage front air bags²⁰ supplemental front-seat sidemounted air bags²⁰ and side-curtain air bags²⁰

ELECTRONIC PARKING BRAKE

Multifunctional, it features five operational modes, including Safe Mode and Drive-Away Release.

MASSIVE BRAKES

Front and back, Ram 1500 standard rotors measure up—and they're the Largest Brakes in the Class: nearly 378 mm (15 in) in diameter.3

SIDE-IMPACT DOOR BEAMS

Built into every Ram 1500, they reinforce protection against side impacts.

CAPABILITY BEGINS WITH

PRECISION ENGINEERING



CLASS-EXCLUSIVE AIR SUSPENSION TECHNOLOGY³

The Active-Level[™] Four-Corner Air Suspension System is ideal for towing and features the bed-lowering Hitch Assist. Available.

SMART FRONT AND REAR SUSPENSION

What works: a heavy-duty front stabilizer bar and standard link coil rear suspension.

TOUGH STEEL FRAME

The frame takes the concept of durability to extremes. 98 percent of the steel used in the frame is high-strength steel.

UNIQUE SUSPENSION

The five-link, progressive-rate coil spring rear suspension is 18 kg (40 lb) lighter than leaf springs for better articulation and help with load levelling.



MAKE EVERY JOB EASIER

MULTIFUNCTION TAILGATE

It's tradition with a twist. This is the tailgate that delivers split-door flexibility. The 60/40-split, swing-away doors give quick access to the cargo bed without having to lean over a traditional tailgate—even while trailering. When the job calls for it, the multifunction tailgate provides a traditional tailgate that easily handles up to 907 kg (2,000 lb). Available.



SHEETS FIT

The RamBox® Cargo Management System offers extra storage, while the bed still accommodates standard 4x8-foot sheets of building materials. Available.



POWER-RELEASE TAILGATE

The available power-release tailgate feature lets you open the standard damped tailgate with the push of a button on the overhead console or from the key fob.



IN-BED LED LIGHTING

Controlled by a switch or activated when the unlock button on the key fob is pushed. Available.




BED UTILITY GROUP

Offers a bed divider, a cargo rail system with four adjustable tie-down loops and a deployable bed step. Includes spray-in bedliner on select models. Available.



STEEL DEPLOYABLE BED STEP

Foot-controlled for use or to tuck it back under the bed. Available.









115-VOLT POWER OUTLET



DRAINABLE STORAGE

RAMBOX° CARGO MANAGEMENT SYSTEM



It's durable, it's Segment-Exclusive³ and it's the smart way to keep gear organized. The available RamBox Cargo Management System boasts storage bins that are weatherproof, lockable, drainable and equipped with downward-facing illumination plus a 115-volt power outlet in the driver's-side bin.



TRADESMAN[®]

BUILD & PRICE



POWERTRAIN

- 3.6L Pentastar™ Variable Valve Timing (VVT) V6 with eTorque and 8-speed automatic
- 5.7L HEMI® VVT V8 with Multi-Displacement System (MDS) technology and 8-speed automatic
- 5.7L HEMI V8 with eTorque

INTERIOR



Vinyl Diesel Grey/Black with **Diesel Grey accent stitching**

Standard



Cloth **Black with Medium Greystone** accent stitching

Available

WHEELS



18-inch steel-painted aluminum Standard (WBF)



18-inch aluminum Included with SXT Appearance Package (WBB)

APPEARANCE PACKAGE



SXT Appearance Package

Includes cloth bench seats, carpet floor covering, front and rear carpet floor mats, power-sliding rear window, chrome grille surround, bright front and rear bumpers, SiriusXM with 1-year trial subscription and 18-inch aluminum wheels

STANDARD FEATURES INCLUDE:

INTERIOR AMENITIES

3.5-inch colour Electronic Vehicle Information Centre (EVIC)

4-way adjustable front headrests

4-way driver and front-passenger manual-adjust seats

12-volt auxiliary power outlet

Air conditioning

Black vinyl floor covering

Cruise control

Hands-free communication²¹ with wireless streaming audio

Heavy-duty vinyl 40/20/40-split front bench seat

Map/courtesy lamp and rear dome lamp

Media Hub with 2 USB ports and auxiliary audio input jack

Overhead console

EXTERIOR AMENITIES

18-inch steel-painted aluminum wheels with 275/65R18 BSW

All-Season tires

Automatic quad-halogen headlamps

Black grille, door handles and front/rear bumpers

Black, power, manual-folding, heated mirrors

CAPABILITY & FUNCTIONALITY

3.21 axle ratio

7-pin wiring harness

Active front air dam

Active grille shutters

SAFETY & SECURITY

4-wheel disc antilock brakes with Brake Assist¹⁹

6 air bags²⁰ including advanced multistage front, supplemental front-seat side-mounted and side-curtain

730-amp maintenance-free battery

Cargo tie-down loops

Electronic parking brake

ParkView® Rear Back-Up Camera¹⁸

Power door locks and front windows with 1-touch up-and-down

Push-button start

Rearview day/night mirror

Remote keyless entry

Remote USB ports for charging

Rotary dial E-shifter

SiriusXM Guardian with 1-year trial subscription²²

Tilt/telescoping steering column

Uconnect® 3 multimedia centre with 5-inch touchscreen and

6 speakers

Cargo lamp Damped tailgate

Incandescent taillamps

Trailer light hitch lamp

Electronic shift-on-the-fly part-time transfer case (4x4 only)

Front/rear stabilizer bar

Heavy-duty front/rear shock absorbers

Multilink coil spring rear suspension

Electronic Stability Control (ESC)²³ with Ready Alert Braking, Rain Brake Support, Hill Start Assist, Traction Control, Electronic Roll Mitigation and Trailer Sway Control

Engine block heater

Full-size temporary-use spare tire

Rear-Seat Reminder Alert

Tire Pressure Monitoring System

Tire-fill alert

OPTIONAL EQUIPMENT

3.55 Rear Axle Ratio

3.92 Rear Axle Ratio

Active-Level[™] Four-Corner Air Suspension System

Antispin Differential Rear Axle

Bed Utility Group

Class IV Hitch Receiver

eLocker Electronic-Locking Rear Differential

Level 1 Safety Group

Max Tow Package (4x4 Quad Cab® only) Mopar® Front and Rear Rubber Floor Mats Off-Road Group (4x4 only) Pickup Box Lighting

Protection Group (4x4 only)

Rear Wheelhouse Liners

SXT Appearance Package

Tradesman Group

Tradesman Level 1 Equipment Group

Trailer Brake Control Trailer Tow Group

Tri-Fold Tonneau Cover

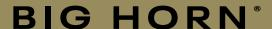
BIG AND BOLD IN ALL THE RIGHT PLACES

This performance powerhouse lives up to its name. The front and rear bumpers and grille feature striking chrome accents. There are also aluminum wheels and an available appearance package. Inside, a standard cloth 40/20/40-split front bench seat with front centre-seat cushion storage and leather-wrapped steering wheel with audio controls welcome you.





INTERIOR SHOWN IN DIESEL GREY CLOTH



BUILD & PRICE



POWERTRAIN

- 3.6L Pentastar[™] Variable Valve Timing (VVT) V6 with eTorque and 8-speed automatic
- 5.7L HEMI® VVT V8 with Multi-Displacement System (MDS) technology and 8-speed automatic
- 5.7L HEMI V8 with eTorque

STANDARD FEATURES INCLUDE SELECT TRADESMAN® FEATURES PLUS:

18-inch aluminum wheels with 275/65R18 BSW All-Season tires

Big Horn badge

Carpet floor covering

Chrome front/rear bumpers and grille Cloth 40/20/40-split front bench seat

Door trim panel with map pocket

Fog lamps

Front and rear floor mats

Front centre-seat cushion storage Front seatback map pockets

Leather-wrapped steering wheel with audio controls

Rear sliding window

INTERIOR



Cloth Diesel Grey/Black with Diesel Grey accent stitching Standard



Cloth **Black with Medium Greystone** accent stitching Available

WHEELS



18-inch aluminum Standard (WBB)



Black-painted aluminum Available with BackCountry Package

18-inch

(WBP)



20-inch chrome-clad aluminum Available



20-inch premium chrome-clad aluminum Available (WRD)

OPTIONAL EQUIPMENT

3.55 Rear Axle Ratio

3.92 Rear Axle Ratio

10 Amplified Speakers, including a Subwoofer 20-inch Chrome-Clad Aluminum Wheels

Active-Level[™] Four-Corner Air Suspension System

Antispin Differential Rear Axle

BackCountry Package (4x4 only)

Bed Utility Group

Big Horn Level 1 Equipment Group Big Horn Level 2 Equipment Group

Blind-Spot Monitoring with Rear Cross-Path and Trailer Detection¹⁸

Class IV Hitch Receiver

Dual-Pane Panoramic Sunroof (Crew Cab only) eLocker Electronic-Locking Rear Differential

Level 1 Safety Group

Mopar® Front and Rear Rubber Floor Mats

Multifunction Tailgate

Off-Road Group (4x4 only)

Park-Sense® Front and Rear Park Assist¹⁸

Premium Lighting Group Protection Group (4x4 only)

RamBox® Cargo Management System (5'7" box only)

Rear Underseat Compartment Storage

Rear Wheelhouse Liners Remote Start System¹¹

Single-Pane Sunroof (Quad Cab® only)

SiriusXM with 1-Year Trial Subscription7

Technology Group Trailer Brake Control Trailer Tow Group Tri-Fold Tonneau Cover

Uconnect® 5 NAV2 Multimedia Centre with 8.4-inch Touchscreen

Wheel-to-Wheel Side Steps

APPEARANCE PACKAGE



BackCountry Package

Includes rear locking axle, off-road decals, tonneau cover, tow hooks, cloth low-back bucket vinyl/cloth seats, dual exhaust with Black tips, skid plates (fuel tank, transfer case, front suspension and steering gear), Mopar Bed Step, Mopar Front and Rear Rubber Floor Mats, Off-Road Pages, 7-inch cluster, Black Ram grille, Black headlamp bezel, Black Mopar Tubular Side Steps, raised ride height, heavy-duty shocks and 18-inch Black-painted aluminum wheels with Falken® Off-Road tires





BUILD & PRICE



POWERTRAIN

5.7L HEMI® Variable Valve Timing (VVT) V8 with Multi-Displacement System (MDS) technology and 8-speed automatic with E-shifter

5.7L HEMI V8 with eTorque

INTERIOR



Vinyl with cloth-embossed inserts Black/Dark Ruby Red with Medium Grevstone/Ruby Red accent stitching and embroidered Rebel logo

Standard



Leather-faced **Black with Medium** Greystone accent stitching and embroidered Rebel logo

Available

WHEELS



Mid-Gloss Black-painted aluminum Standard (WBJ)



18-inch Gloss Black-painted aluminum Included with Night Edition (WBS)

STANDARD FEATURES INCLUDE SELECT BIG HORN® FEATURES PLUS:

3.92 rear axle ratio

12-inch Rebel themed full-colour customizable in-cluster display centre

18-inch Mid-Gloss Black-painted aluminum wheels with LT275/70R18E Outlined White Lettering (OWL) All-Terrain tires

115-volt auxiliary power outlet

Black badging

Black door handles

Black grille

Black lower two-tone paint and fender flares

Black powder-coated front and rear bumpers

Black RAM tailgate badge

Electronic shift-on-the-fly part-time transfer case

eLocker electronic-locking rear differential

Forward Collision Warning with Active Braking¹⁸

Front/rear Bilstein® performance-tuned shock absorbers

Full-length centre console

Glove box lamp

High-durability technical grain vinyl front bucket seats with cloth-embossed tire-tread inserts

Hill Descent Control

LED fog lamps

LED headlamps with Black bezels

LED taillamps

Off-road rubber floor mats

Perforated steering wheel

Power 12-way driver's seat, including 4-way lumbar adjust

Rebel badge

SiriusXM with 360L with 1-year trial subscription⁷

Skid plates—Transfer case, steering system, front suspension

and fuel tank

Sport performance hood

Tow hooks

Uconnect® 5 NAV² multimedia centre with 8.4-inch touchscreen

Vinyl door trim panel

OPTIONAL EQUIPMENT

Active-Level[™] Four-Corner Air Suspension System

Advanced Safety Group

Bed Utility Group

Black Tubular Side Steps

Blind-Spot Monitoring with Rear Cross-Path and Trailer Detection¹⁸

Comfort and Convenience Group

Dual-Pane Panoramic Sunroof (Crew Cab only)

Electronic Shift-on-Demand Transfer Case

GT Model

Monotone Paint

Multifunction Tailgate

Night Edition

Park-Sense® Front and Rear Park Assist¹⁸

Power-Sliding Rear Window

RamBox® Cargo Management System (5'7" box only)

Rebel Bodyside Graphics

Rebel Hood Decal

Rebel Level 1 Equipment Group

Rebel Level 2 Equipment Group

Spray-In Bedliner

Technology Group

Trailer Brake Control

Trailer Surround View Camera System¹⁷

Trailer Tow Group

Tri-Fold Tonneau Cover

APPEARANCE PACKAGES



Monotone Paint Deletes Black Lower Two-Tone Paint



Night Edition

Includes 18-inch Gloss Black-painted aluminum wheels, Black front bumper with Black skid plate and Black grille with Black RAM grille badge



GT Model

Includes Performance Pages, unique GT interior, unique leather/vinyl Sport bucket seats, 3.92 rear axle, leather-wrapped shifter, Sport performance hood, GT decal, passive cold air exhaust, steering wheel-mounted paddle shifters, Mopar® Cold Air Intake, Mopar Off-Road Truck Floor Mats and 5.7L HEMI V8 with eTorque





LARAMIE®

BUILD & PRICE



POWERTRAIN

5.7L HEMI® Variable Valve Timing (VVT) V8 with Multi-Displacement System (MDS) technology and 8-speed automatic with E-shifter

5.7L HEMI V8 with MDS technology, eTorque and 8-speed automatic

INTERIOR



Leather-faced with perforated inserts **Black with Medium Greystone** accent stitching

WHEELS



18-inch aluminum Standard (WBC)



Standard

20-inch polished aluminum Available (WRB)



20-inch aluminum Included with Sport Appearance Package (WRJ)



22-inch Black-painted aluminum Included with Night Edition (WPH)

STANDARD FEATURES INCLUDE SELECT BIG HORN® FEATURES PLUS:

10 amplified speakers, including a subwoofer Chrome badging 18-inch aluminum wheels with 275/65R18 BSW All-Season tires

115-volt auxiliary rear power outlet

Air conditioning with Dual-Zone Automatic Temperature Control

Body-colour fender flares

Chrome, auto-dimming, power-folding, heated mirrors with courtesy lamps, supplemental turn signals and memory

Chrome front/rear bumpers, grille and door handles

Chrome headlamp bezels

Front seatback map pockets Highline door trim panel

Keyless Enter 'n Go™ with proximity entry and push-button start

Laramie badge

Leather-faced 40/20/40-split front bench seat

Power 12-way driver's and front-passenger seats, including 4-way lumbar adjust and driver's-seat memory

Power-adjustable pedals with memory

Rear window defroster

Remote Start System¹¹

Security alarm²⁵ Ventilated front seats

OPTIONAL EQUIPMENT

3.92 Rear Axle Ratio 20-inch Polished Aluminum Wheels Active-Level[™] Four-Corner Air Suspension System Advanced Safety Group Antispin Differential Rear Axle Bed Utility Group

Billet Metallic Lower Two-Tone Paint Chrome Appearance Package Chrome Wheel-to-Wheel Side Steps

Class IV Hitch Receiver

Dual-Pane Panoramic Sunroof (Crew Cab only) eLocker Electronic-Locking Rear Differential GT Model

Laramie Level 1 Equipment Group Laramie Level 2 Equipment Group

Leather-Faced Front Bucket Seats Mopar® Front and Rear Rubber Floor Mats

Multifunction Tailgate Night Edition

Off-Road Group

Pickup Box Lighting Power Side Steps

RamBox® Cargo Management System

Rear Wheelhouse Liners Sport Appearance Package

Technology Group Trailer Brake Control

Trailer Surround View Camera System¹⁷

Trailer Tow Group Tri-Fold Tonneau Cover

APPEARANCE PACKAGES



Sport

Includes monotone paint, Sport performance hood, body-colour grille surround, body-colour bumpers, body-colour door handles/ mirrors, Black leather-faced interior, front bucket seats with centre console and 20-inch polished aluminum wheels



GT Model

Includes Performance Pages, unique GT interior, unique leather/vinyl Sport bucket seats, 3.92 rear axle, leather-wrapped shifter, Sport performance hood, GT decal, passive cold air exhaust, steering wheel-mounted paddle shifters, Mopar Cold Air Intake and Mopar Off-Road Truck Floor Mats



Night Edition

Includes 22-inch Black-painted aluminum wheels, Black badging, Black grille with Black surround, Black headlamp bezels, Black tubular side steps, body-colour door handles/mirrors, bodycolour bumpers, Black leather-faced interior, bucket seats, dual Black exhaust tips and Sport performance hood





BUILD & PRICE



POWERTRAIN

5.7L HEMI® Variable Valve Timing (VVT) V8 with Multi-Displacement System (MDS) technology and 8-speed automatic

5.7L HEMI V8 with MDS technology, eTorque and 8-speed automatic

STANDARD FEATURES INCLUDE SELECT LARAMIE® FEATURES PLUS:

12-inch full-colour customizable in-cluster display centre 20-inch polished aluminum wheels with 275/55R20 BSW

All-Season tires

Auto High-Beam Headlamp Control

Bi-functional LED halogen projector headlamps

Chrome tow hooks

Chrome wheel-to-wheel side steps

Full-leather high-back front bucket seats with full-length premium

floor console

Heated second-row seats

Limited Longhorn badge

Rear underseat storage Rear wheelhouse liners

Park-Sense® Front and Rear Park Assist¹⁸

Luxury front and rear floor mats

Rain-sensing windshield wipers

Reclining rear seat

Pickup box lighting

Premium door trim panel

Remote tailgate release

Uconnect® 5 NAV² multimedia centre with 12-inch touchscreen

INTERIOR



Premium leather with perforated inserts Cattle Tan/Black with Cattle Tan accent stitching and piping

Standard

OPTIONAL EQUIPMENT

3.92 Rear Axle Ratio

22-inch Polished Aluminum Wheels

Active-Level[™] Four-Corner Air Suspension System

Antispin Differential Rear Axle

Bed Utility Group

Body-Colour Bumper Group

Class IV Hitch Receiver

Dual-Pane Panoramic Sunroof

eLocker Electronic-Locking Rear Differential

Limited Longhorn Level 1 Equipment Group

Lower Two-Tone Paint

Multifunction Tailgate

Off-Road Group

Trailer Brake Control

Trailer Surround View Camera System¹⁷

Trailer Tow Group

Tri-Fold Tonneau Cover

Walnut Brown Metallic Lower Two-Tone Paint

WHEELS



20-inch polished aluminum Standard with monotone paint (WRU)



22-inch polished aluminum with **Brown-painted accents** Available with two-tone paint

APPEARANCE PACKAGES



Body-Colour Bumper Group Includes front and rear body-colour bumpers



Lower Two-Tone Paint

Includes RV Match Walnut Brown paint for the lower body, front and rear bumpers, wheel flares, running boards and wheel inserts



22-inch polished aluminum Available with monotone paint





LIMITED

BUILD & PRICE



POWERTRAIN

- 5.7L HEMI® Variable Valve Timing (VVT) V8 with Multi-Displacement System (MDS) technology and 8-speed automatic
- 5.7L HEMI V8 with MDS technology, eTorque and 8-speed automatic

INTERIOR



Premium leather with perforated inserts Black with Medium Greystone accent stitching and piping Standard

WHEELS



20-inch polished aluminum Standard (WRU)



22-inch polished aluminum Available (WPZ)



22-inch Black-painted aluminum Included with Night Edition (WP9)

STANDARD FEATURES INCLUDE SELECT LIMITED LONGHORN™ FEATURES PLUS:

20-inch polished aluminum wheels Active-Level[™] Four-Corner Air Suspension System Blind-Spot Monitoring with Rear Cross-Path and Trailer Detection¹⁸ Chrome bodyside moulding Limited badge

Limited tailgate appliqué Luxury door trim panel Luxury full-leather high-back front bucket seats Wireless charging pad

OPTIONAL EQUIPMENT

3.92 Rear Axle Ratio 22-inch Polished Aluminum Wheels Antispin Differential Rear Axle **Bed Utility Group Body-Colour Bumper Group** Class IV Hitch Receiver **Dual-Pane Panoramic Sunroof** Elite Package eLocker Electronic-Locking Rear Differential Limited Level 1 Equipment Group Multifunction Tailgate Night Edition Off-Road Group Trailer Brake Control Trailer Surround View Camera System¹⁷ Trailer Tow Group Tri-Fold Tonneau Cover

APPEARANCE PACKAGES



Body-Colour Bumper Group Includes front and rear body-colour bumpers



Night Edition

Includes 22-inch Black-painted aluminum wheels, Black dual exhaust tips, Black badges, Black headlamp bezels, body-colour door handles/mirrors, body-colour bumpers, Harman Kardon® 19-Speaker Audio System and tri-fold tonneau cover



Elite Package

Includes multifunction tailgate; spray-in bedliner; unique Indigo/ Sea Salt interior; guilted leather console and doors; suede headliner, visors and sunshade; Mopar® Bright Pedal Kit; and Harman Kardon 19-Speaker Audio System

LEAD THE PACK

There's no denying the power that comes from the 702-horsepower, 650-lb-ft-of-torque 6.2L Supercharged HEMI® V8 engine, but that's just part of the performance story. TRX was designed to be the ultimate high-performance, sandstorming, full-size pickup. Paired with a TorqueFlite® 8-speed automatic transmission, TRX delivers a 4.5-second 0-60-mph time and a top track speed of 190 km/h (118 mph). The performance hood boasts a functional air intake and two 12x8-inch air filters. Floor it over to RAMTRUCK.CA for more.







BUILD & PRICE



POWERTRAIN

6.2L Supercharged HEMI® V8 with 8-speed automatic

INTERIOR



Premium leather with perforated inserts and suede bolsters

Black with Medium Greystone accent stitching and embroidered TRX logo

Standard



Premium leather with perforated inserts and suede bolsters

Black/Bright Ruby Red with Bright Ruby Red accent stitching and embroidered TRX logo

Available

WHEELS



18-inch Black-painted aluminum Standard (WS4)



18-inch beadlock aluminum Available (WS1)

AVAILABLE MOPAR® ACCESSORIES



In addition to factory-installed options, Mopar offers a full menu of accessories for the 2023 Ram 1500 TRX. Shown here with available RamBar, TRX Box-Side Graphics and Off-Road Running Boards.

Learn more at MOPAR.COM

STANDARD FEATURES INCLUDE SELECT REBEL® FEATURES PLUS:

6-inch increased front and rear track

12-inch TRX specific full-colour customizable in-cluster

display centre

13-inch front suspension travel

14-inch rear suspension travel

18-inch Black-painted aluminum wheels

35-inch Goodyear® Wrangler Territory All-Terrain tires

60/40-split rear bench seat with fold-down console

Bilstein® Black Hawk® e2 adaptive shocks

Black exterior mirrors

Black, powder-coated front and rear bumpers

Centre-console-mounted floor shifter

Class IV hitch receiver

Dana® 60 rear axle

eLocker electronic-locking rear differential

Exterior LED marker lights

Forward Collision Warning with Active Braking¹⁸

Front and rear heavy-duty tow hooks

Front-door accent lighting

Full-length upgraded floor console

Full-time BorgWarner® transfer case

High-performance air induction system

Interior assist handles

Launch Control

Leather flat-bottom steering wheel

LED bed lighting

LED interior lighting

Luxury front-door trim panel

Performance drive modes

Premium leather front bucket seats

Premium LED adaptive headlamps, fog lamps and taillamps

Premium-wrapped instrument-panel bezel

Rain-sensing windshield wipers

Rear underseat storage compartment

Rear-door accent lighting

Remote Start System¹¹

Selec-Speed® Control

Skid plate underbody protection

T-case switch bank with Drive Select Mode and Launch Control

TRX specific grille with flow-through RAM lettering

TRX specific performance hood with functional air scoop and

heat extractors

TRX specific runner floor mats

Uconnect® Performance and Off-Road Pages

Widebody fenders, box sides and fender flares

OPTIONAL EQUIPMENT

18-inch Beadlock Aluminum Wheels 360° Surround View Camera System¹⁷

Advanced Safety Group

Bed Utility Group

Bed-Mounted Tire Carrier

Blind-Spot Monitoring with Rear Cross-Path and

Trailer Detection¹⁸

Dual-Pane Panoramic Sunroof

Harman Kardon® 19-Speaker Audio System Mopar Off-Road-Style Running Boards

Mopar Rock Rails

Park-Sense® Front and Rear Park Assist¹⁸

RamBar

Trailer Camera Wiring

Trailer Reverse Steering Control

Trailer Tow Group

Tri-Fold Tonneau Cover

TRX Exterior Graphics
TRX Hood Graphics

TRX Level 1 Equipment Group

TRX Level 2 Equipment Group

TRX Red Interior Accents

TRX Red Interior Accents

RAM 1500 COLOURS/CONFIGURATIONS















To see more examples of possible paint combinations, visit RAMTRUCK.CA









Rebel® shown in Flame Red with Diamond Black Crystal Pearl lower two-tone

Limited Longhorn™ shown in Ivory White Tri-Coat with Walnut Brown Metallic lower two-tone

PAINT COLOURS AND TWO-TONE OPTIONS

	Bright White	Ivory White Tri-Coat	Billet Metallic	Granite Crystal Metallic	Diamond Black Crystal Pearl	Hydro Blue Pearl	Patriot Blue Pearl	Flame Red	Red Pearl
TRADESMAN®	М	_	М	М	М	М	М	М	М
BIG HORN®	М	_	М	М	М	М	М	М	М
REBEL	M	_	M■	M \blacksquare	М	M	_	M■	М
SPORT	M	_	М	М	М	_	М	_	М
LARAMIE®	М	М	М	М	М	М	М	М	М
LIMITED LONGHORN	М	M 🔳	М	_	М	_	М	_	М
LIMITED	М	М	М	М	М	_	М	_	М
TRX	M■	_	M 🔳	M \blacksquare	М	M	_	M 🔳	_

M = Monotone Colour = Diamond Black Crystal Pearl Lower Two-Tone = Billet Metallic Lower Two-Tone = Walnut Brown Metallic Lower Two-Tone = Not Available













CONFIGURATIONS

	QUAD CAB®	CREW CAB	5'7" BOX	6'4" BOX	40/20/40-SPLIT BENCH SEAT	BUCKET SEATS
TRADESMAN	Α	Α	CREW CAB	ALL CABS	S	N/A
BIG HORN	Α	А	CREW CAB	ALL CABS	S	Α
REBEL	N/A	S	CREW CAB	N/A	N/A	S
SPORT	N/A	S	CREW CAB	CREW CAB	N/A	S
LARAMIE	N/A	S	CREW CAB	CREW CAB	S	Α
LIMITED LONGHORN	N/A	S	CREW CAB	CREW CAB	N/A	S
LIMITED	N/A	S	CREW CAB	CREW CAB	N/A	S
TRX	N/A	S	CREW CAB	N/A	N/A	S

RAM 1500 CARGO BOX DIMENSIONS

All dimensions are in millimetres (inches) unless otherwise noted.	5'7" BOX	6'4" BOX
SAE VOLUME, CU M (CU FT)	1.5 (53.0)	1.7 (61.5)
LENGTH AT FLOOR, TAILGATE CLOSED	1711 (67.4)	1937 (76.3)
CARGO WIDTH	1687 (66.4)	1687 (66.4)
DISTANCE BETWEEN WHEELHOUSES	1295 (51.0)	1295 (51.0)
DEPTH	543 (21.4)	545 (21.5)
TAILGATE OPENING WIDTH	1525 (60.0)	1525 (60.0)

RAM 1500 EXTERIOR DIMENSIONS

	QUAD CA	B® PICKUP	CREW CAB PICKUP			
All dimensions are in millimetres (inches) unless otherwise noted.	2WD	4WD	2WD		4WD	
MODEL — TIRE SIZE	275/55R20	275/55R20	275/55R20		275/55R20	
BOX LENGTH	6'4"	6'4"	5'7"	6'4"	5'7"	6'4"
WHEELBASE (NOMINAL)	3569 (140.5)	3569 (140.5)	3672 (144.6)	3898 (153.5)	3672 (144.6)	3898 (153.5)
TRACK, FRONT	1741 (68.5)	1741 (68.5)	1741 (68.5)	1741 (68.5)	1741 (68.5)	1741 (68.5)
TRACK, REAR	1729 (68.1)	1729 (68.1)	1729 (68.1)	1729 (68.1)	1729 (68.1)	1729 (68.1)
OVERALL LENGTH	5814 (228.9)	5814 (228.9)	5916 (232.9)	6142 (241.8)	5916 (232.9)	6142 (241.8)
OVERALL WIDTH	2084 (82.1)	2084 (82.1)	2084 (82.1)	2084 (82.1)	2084 (82.1)	2084 (82.1)
OVERALL HEIGHT	1971 (77.6)	1973 (77.7)	1968 (77.5)	1966 (77.4)	1971 (77.6)	1968 (77.5)

RAM 1500 GROUND CLEARANCE

RAM 1900 GROUND CLEARANCE								
	QUAD CA	B PICKUP	CREW CAB PICKUP					
All dimensions are in millimetres (inches) unless otherwise noted.	2WD	4WD	2WD		4٧	VD		
FRONT AXLE	199 (7.8)	208 (8.2)	199 (7.8)	199 (7.8)	209 (8.2)	207 (8.1)		
REAR AXLE	221 (8.7)	221 (8.7)	218 (8.6)	221 (8.7)	221 (8.7)	218 (8.6)		
OPEN TAILGATE TO GROUND	979 (34.6)	875 (34.4)	877 (34.5)	875 (34.4)	871 (34.3)	871 (34.3)		
PICKUP BODY HEIGHT	545 (21.4)	545 (21.4)	544 (21.4)	544 (21.4)	544 (21.4)	544 (21.4)		
APPROACH ANGLE, DEGREES	18.1	18.9	18.0	18.1	19.0	18.9		
DEPARTURE ANGLE, DEGREES	25.2	25.0	25.1	25.0	24.9	24.9		
RAMP BREAKOVER ANGLE WITHOUT SKID PLATE, DEGREES	19.5	19.9	19.0	18.4	19.5	18.7		
RAMP BREAKOVER ANGLE WITH SKID PLATE, DEGREES	_	17.8	_	_	17.5	16.7		
GROUND CLEARANCE WITHOUT SKID PLATE	213 (8.4)	221 (8.7)	211 (8.3)	212 (8.3)	222 (8.7)	220 (8.6)		
GROUND CLEARANCE WITH SKID PLATE		208 (8.2)	_	_	209 (8.2)	207 (8.1)		

RAM 1500 INTERIOR DIMENSIONS

KAMI 1900 INTERIOR DIMENSIONS		
All dimensions are in millimetres (inches) unless otherwise noted.	QUAD CAB	CREW CAB
FRONT		
HEADROOM	1038 (40.9)	1038 (40.9)
LEGROOM	1040 (40.9)	1040 (40.9)
SHOULDER ROOM	1676 (66.0)	1676 (66.0)
HIP ROOM	1610 (63.4)	1610 (63.4)
SEAT TRAVEL	220 (8.7)	220 (8.7)
REAR		
HEADROOM	995 (39.2)	1011 (39.8)
LEGROOM	903 (35.6)	1147 (45.2)
SHOULDER ROOM	1668 (65.7)	1670 (65.7)
HIP ROOM	1610 (63.4)	1610 (63.4)
INTERIOR VOLUME		
FRONT, CUM (CUFT)	1.8 (63.9)	1.8 (63.9)
REAR, CU M (CU FT)	1.5 (53.3)	1.9 (68.5)

RAM 1500 PAYLOAD* (SAE J20807 COMPLIANT)

		QUAD		CREW CAB			
	GVWR	•	4") BOX	1.7M (5'		1.9M (6'4") BOX	
kg (lb) — Maximum ratings when properly equipped.		4x2	4x4	4x2	4x4	4x2	4x4
3.6L PENTASTAR™ VARIABLE VALVE	3084 (6800)		821 (1810)				
TIMING (VVT) V6 WITH eTORQUE /	3130 (6900)			907 (2000)	821 (1810)	889 (1960)	803 (1770)
8-SPEED AUTOMATIC	3221 (7100)	1043 (2300)					
5.7L HEMI® V8 /	3130 (6900)	862 (1900)		816 (1800)		798 (1760)	
8-SPEED AUTOMATIC	3221 (7100)		862 (1900)		830 (1830)		807 (1780)
5.7L HEMI V8 WITH eTORQUE /	3130 (6900)	826 (1820)		780 (1720)		762 (1680)	
8-SPEED AUTOMATIC	3221 (7100)		826 (1820)		798 (1760)		762 (1680)
6.2L SUPERCHARGED HEMI V8 / 8-SPEED AUTOMATIC	3583 (7800)				594 (1310)		

RAM 1500 TOWING* (CONVENTIONAL BALL AND HITCH; SAE J20807 COMPLIANT)

	AXLE	GCWR	QUAD CAB 1.9M (6'4") BOX		CREW 1.7M (5'7") BOX		V CAB 1.9M (6'4") BOX	
kg (lb) — Maximum ratings when properly equipped.	RATIO		4x2	4x4	4x2	4x4	4x2	4x4
3.6L PENTASTAR VVT V6 WITH eTORQUE / 8-SPEED AUTOMATIC	3.21	5398 (11,900)		2930 (6460)	3003 (6620)	2908 (6410)	2985 (6580)	2898 (6390)
	3.55	5851 (12,900)	3497 (7710)	3384 (7460)	3456 (7620)	3361 (7410)	3438 (7580)	3352 (7390)
5.7L HEMI V8 / 8-SPEED AUTOMATIC	3.21	6305 (13,900)	3865 (8520)	3769 (8310)	3824 (8430)	3710 (8180)	3801 (8380)	3715 (8190)
	3.92	7711 (17,000)	5271 (11,620)	5175 (11,410)	5230 (11,530)	5117 (11,280)	5207 (11,480)	5121 (11,290)
5.7L HEMI V8 WITH eTORQUE / 8-SPEED AUTOMATIC	3.21	6305 (13,900)	3828 (8440)	3729 (8220)	3760 (8290)	3683 (8120)	3760 (8290)	3620 (7980)
	3.92	7711 (17,000)	5234 (11,540)	5135 (11,320)	5166 (11,390)	5089 (11,220)	5166 (11,390)	5026 (11,080)
	3.92	8323 (18,350)	5783 (12,750)					
6.2L SUPERCHARGED HEMI V8 / 8-SPEED AUTOMATIC	3.55	3583 (7800)				3674 (8100)		

*Information subject to change. All weights are in kg (lb). Please visit www.rambodybuilder.com for full specifications. Payload and Max Trailer Weight sare ESTIMATED values. Payload and Max Trailer Weight values are rounded to the nearest 4.5 kg (10 lb). Payload = GVWR — Base Weight. Trailer Weight Rating and Tow Vehicle Trailering Weight are calculated as specified in SAE J20807. Passenger Weight = 136 kg (300 lb). Options Weight is option content above 33 percent of sales volume. Trailer equipment weight = Class IV hitch receiver is 5 kg (11.1 lb) (if not already included in options weight). Trailer Hitch is 4.5 kg (10 lb) if TWR is less than or equal to 2,268 kg (5,000 lb) and 29 kg (65 lb) if TWR is greater than 2,268 kg (5,000 lb). Payload and Trailer Weight Rating are mutually exclusive. GAWRs, GVWRs and GCWRs should never be exceeded. The recommended tongue weight for a conventional hitch is 10 percent of the gross trailer weight. The maximum tongue weight for Class IV hitch receiver is limited to 499 kg (1,100 lb). Weight-Distributing Hitch is recommended for trailers over 2,268 kg (5,000 lb).

For more specifications, visit RAMTRUCK.CA

